SLIDING DOORS FINA model



With a clear view of the interior as the frame has fine measurements of 24×36 mm. Recommended for all kinds of entrances which come into direct contact with the street, such as pharmacies, restaurants, and shops.

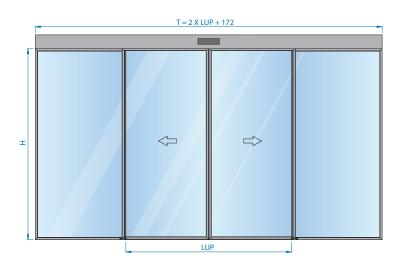
This frame can be used with glass from 3+3 to 6+6 with U-shaped rubber glass seals for each thickness. This therefore guarantees that the glass is firmly secured in all cases.

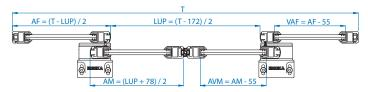
The rubber seals between the leaves make the frame completely airtight. Where there are only moving leaves, an overlapping frame is provided which is fixed to the wall and to which weather strip is applied to make them completely airtight.

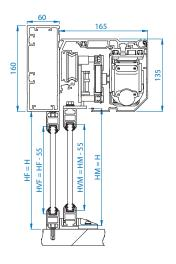





FINA PROFILE







FINA FRAME



CONFIGURATIONS

CO111100101110113		
OPERATORS	NUMBER OF LEAVES	FINISHES
Universal	1 moving + 0 fixed 2 moving + 0 fixed	Lacquered: all RAL colours Anodised: silver, bronze, black, gold matt, titanium and special anodising
Ertain	1 moving + 1 fixed 2 moving + 2 fixed	
Telescopic	4 moving + 0 fixed 4 moving + 2 fixed 2 moving + 1 fixed	